

HOURGLASS II PLUS

72" x 42" Skirted Acrylic Air Bath

Model Number
4272HPASR064
Right Hand Drain Air Bath in White
4272HPASL064

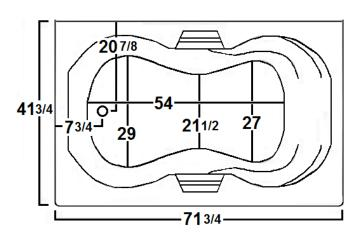
Left Hand Drain Air Bath in White

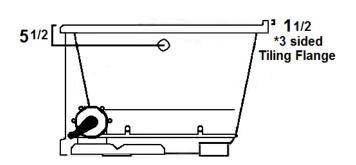
Features

- 28 high output lateral air jets
- Color-matched jet trim
- 12.0 Amp variable speed blower
- Pillow included
- Constructed of high-gloss durable acrylic
- Automatic purge cycle with timer
- Heater available LM305
- Mood light available LM522
- Pre-leveled base for easy installation
- Made in the USA

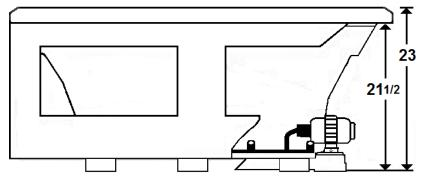


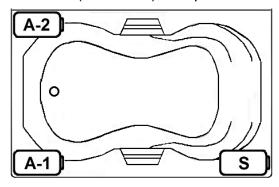
All dimensions are +/- 1/2" and subject to change without notice Confirm specifications before installation





Standard (S) Pump Location and Alternate (A-1 & A-2) Pump locations.





Technical Information

Weight: 185 lbs.

Water Depth to Overflow: 17"

Water Operating Level: NA

Water Capacity: 94 gal.

Sump Dimension: 54" x 27"

Electrical Requirements.

Standard Blower: 12 Amps

(Optional) LM305 Heater: 12.5 Amps (120V)

Dedicated GFCI's required for each options

HOURGLASS II PLUS

4272HPASR064

Right Hand Drain Air Bath in White

4272HPASL064

Left Hand Drain Air Bath in White

Air Bath

Thousands of warm air bubbles provide an invigorating and yet relaxing, light, full body massage. The warm air movement increases blood circulation, soothes muscles and produces a feeling of well-being.

Laurel Mountain enables you to enhance your bathing experience by offering a broad range of options to customize your bath. The options available on this bath are shown below.

AVAILABLE OPTIONS & UPGRADES

For Pricing, visit the "Help" page at <u>www.laurelmountainwhirlpools.com</u>. Download the Price book. For pictures and descriptions of options, go to <u>www.laurelmountainwhirlpools.com</u> and click "options" tab found at the bottom of the website.

Therapeutic

Accessories

8" GRAB BARS	CABLE OPERATED DRAINS	
LM230 White LM231 Biscuit	LM200 Chrome LM201 Brushed Nickel LM202 Bronze	LM210 White LM211 Biscuit

Design / Construction

LM545 A-1 Pump Location	LM546 A-2 Pump Location

INSTALLATION

Install this unit according to the Owner's Manual. The Owner's manual can be found by visiting the "Help" page at www.laurelmountainwhirlpools.com. Select "Installation" on the right side of the page. Then click on the "Colony Owner's Manual".

Laurel Mountain Whirlpools Customer Service: 1-800-930-0050

Email: sales@Imbath.com